

Blacksmiths Lane, Newton Solney, Staffordshire, DEI5 0SD Offers Over £225,000



https://www.abodemidlands.co.uk





Welcome to this charming two-bedroom townhouse located on Blacksmiths Lane in the picturesque village of Newton Solney, Burton Upon Trent.

As you step into this modern property, you are greeted by an inviting entrance porch that leads you into a lounge diner and fitted kitchen.

Upstairs, you will find two spacious double bedrooms, offering ample space. The wellappointed bathroom provides a convenient and comfortable space for your daily routines.

Outside the home offers off-road parking for two vehicles, and an enclosed rear garden.

Located in the sought-after village of Newton Solney, this property offers a peaceful retreat from the hustle and bustle while still being within easy reach of amenities.



Entrance Porch

With UPVC double glazed door to front, window to side elevation and Velux. Laminate floor cover and electric panel radiator.

Lounge Diner

With UPVC double glazed window to front elevation, laminate floor covering and radiator.

Kitchen

With UPVC double glazed window to rear elevation and door to side, radiator and tiled floor covering. The fitted kitchen has a range of eye and base level units and drawers with a one and a half bowl sink and drainer with mixer tap over, oven, hob and extractor, tiled splashbacks and plumbing and appliance space for washing machine, dishwasher and fridge freezer.

First Floor Landing

With loft access and doors to:

Master Bedroom

With UPVC double glazed window to front elevation and radiatior.

Double Bedroom Two

With UPVC double glazed window to rear elevation and radiator.

Family Bathroom

With UPVC double glazed window to side elevation, fitted with a three piece white suite comprising of low level WC, pedestal hand wash basin and panelled bath with shower over and screen. Radiator and over stairs storage cupboard housing the combination boiler.



Outside the home has off road parking for several vehicles and gated access lead to the enclosed rear garden which has a paved patio area and lawned garden with mature shrubs and borders.



Outside





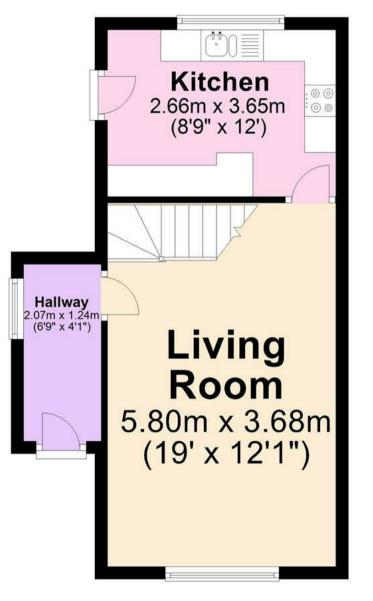


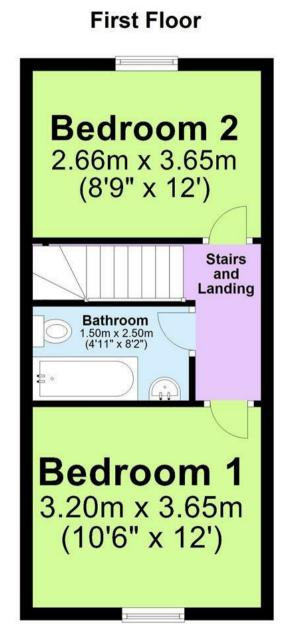


ABODE



Ground Floor

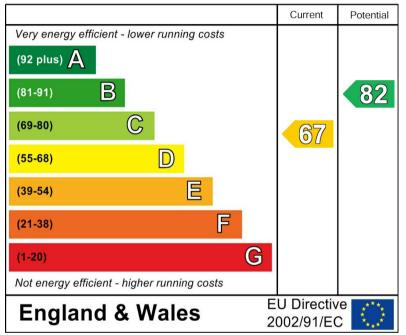




Please use as a guide to layout only. They are not intended to be to scale. Property of Abode Anderson-Dixon. Burton-Uttoxetter-Ashbourne Plan produced using PlanUp.



Energy Efficiency Rating





https://www.abodemidlands.co.ul

These particulars, whilst believed to be accurate are set out as a general outline only for guidance and do not constitute any part of an offer or contract. Intending purchasers should not rely on them as statements of representation of fact, but must satisfy themselves by inspection or otherwise as to their accuracy. No person in this firms employment has the authority to make or give any representation or warranty in respect of the property.